


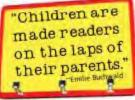
Ending Sounds

Say the name of the pictures in each row. Circle the picture of the ending sound that doesn't belong.








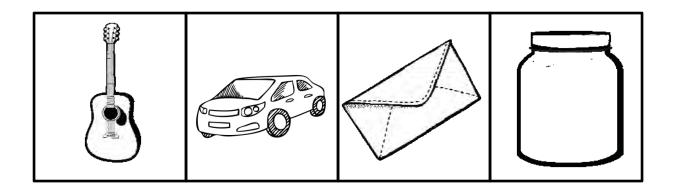



R.E.D. Zone sponsored by Pizza Hut * Visit the R.E.D. Zone for more reading-readiness printables, read-aloud tips, resources and more!

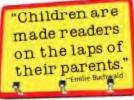
Ending Sounds

Say the name of the pictures in each row. Circle the picture of the ending sound that doesn't belong.











R.E.D. Zone Sponsored by Pizza Hut *

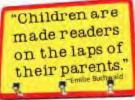
Ending Sounds

Say the name of the pictures in each row. Circle the picture of the ending sound that doesn't belong.











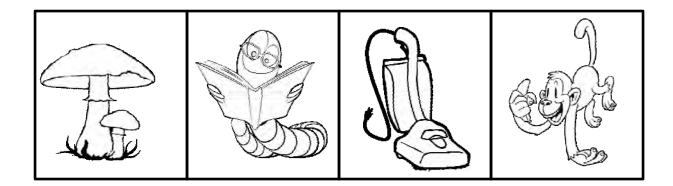
R.E.D. Zone Sponsored by Pizza Hut *

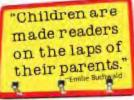
Ending Sounds

Say the name of the pictures in each row. Circle the picture of the ending sound that doesn't belong.





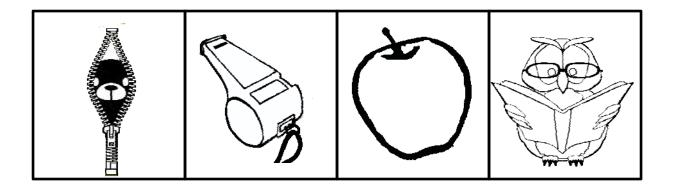





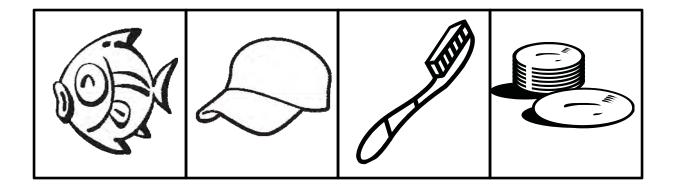
R.E.D. Zone

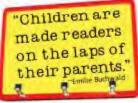
Ending Sounds

Say the name of the pictures in each row. Circle the picture of the ending sound that doesn't belong.










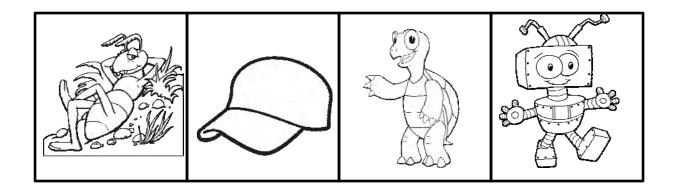
R.E.D. Zone

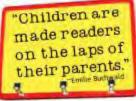
Ending Sounds

Say the name of the pictures in each row. Circle the picture of the ending sound that doesn't belong.








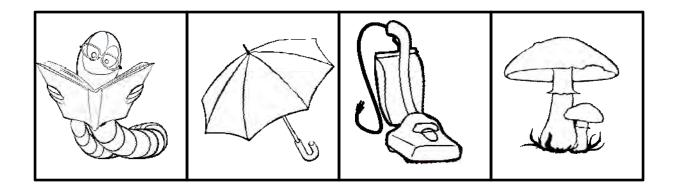



R.E.D. Zone Sponsored by Pizza Hut *

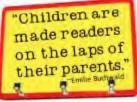
Ending Sounds

Say the name of the pictures in each row. Circle the picture of the ending sound that doesn't belong.












R.E.D. Zone

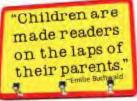
Ending Sounds

Say the name of the pictures in each row. Circle the picture of the ending sound that doesn't belong.












R.E.D. Zone

Ending Sounds

Say the name of the pictures in each row. Circle the picture of the ending sound that doesn't belong.









"Children are made readers on the laps of their parents."


R.E.D. Zone sponsored by Pizza Hut * Visit the R.E.D. Zone for more reading-readiness printables, read-aloud tips, resources and more!

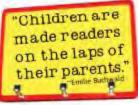
Ending Sounds

Say the name of the pictures in each row. Circle the picture of the ending sound that doesn't belong.










R.E.D. Zone Sponsored by Pizza Hut *

Ending Sounds

Say the name of the pictures in each row. Circle the letter that has the same ending sound as the pictures.

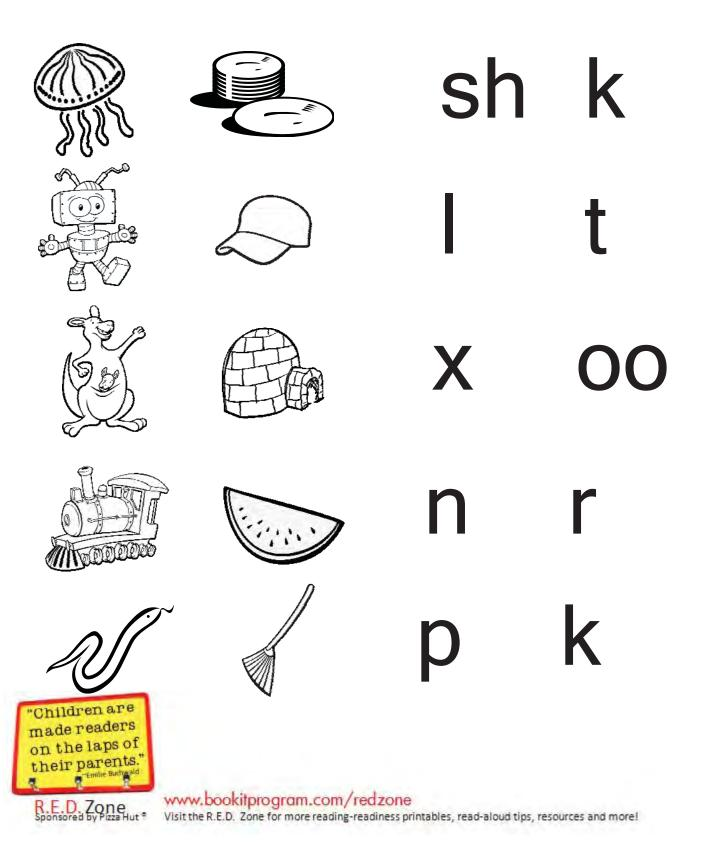


R.E.D. Zone Sponsored by Pizza Hut * www.bookitprogram.com/redzone

Visit the R.E.D. Zone for more reading-readiness printables, read-aloud tips, resources and more!

Ending Sounds

Say the name of the pictures in each row. Circle the letter that has the same ending sound as the pictures.



Ending Sounds

Say the name of the pictures in each row. Circle the letter that has the same ending sound as the pictures.



R.E.D. Zone Sponsored by Pizza Hut *

www.bookitprogram.com/redzone

Visit the R.E.D. Zone for more reading-readiness printables, read-aloud tips, resources and more!

Ending Sounds

Say the name of the pictures in each row. Circle the letter that has the same ending sound as the pictures.

k

00 †

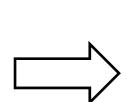
S

sh



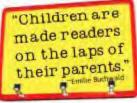













R.E.D. Zone


www.bookitprogram.com/redzone Visit the R.E.D. Zone for more reading-readiness printables, read-aloud tips, resources and more!


X

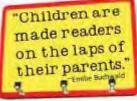
Ending Sounds

Say the name of the pictures in each row. Circle the picture of the ending sound that doesn't belong.








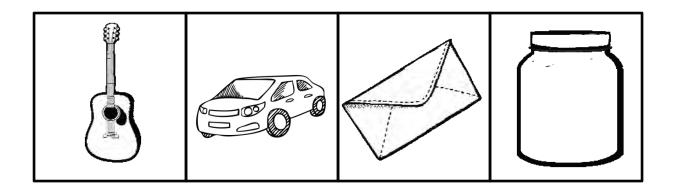



R.E.D. Zone Sponsored by Pizza Hut * Visit the R.E.D. Zone for more reading-readiness printables, read-aloud tips, resources and more!

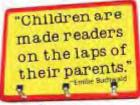
Ending Sounds

Say the name of the pictures in each row. Circle the picture of the ending sound that doesn't belong.












R.E.D. Zone

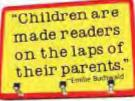
Ending Sounds

Say the name of the pictures in each row. Circle the picture of the ending sound that doesn't belong.











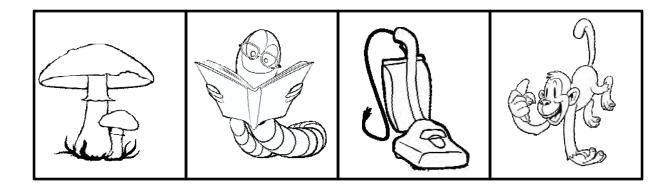
R.E.D. Zone

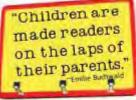
Ending Sounds

Say the name of the pictures in each row. Circle the picture of the ending sound that doesn't belong.











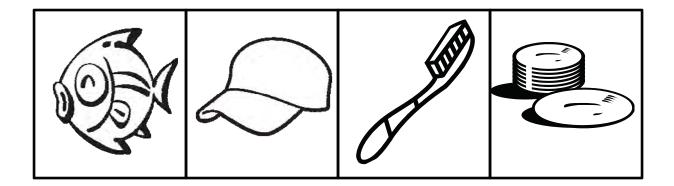
R.E.D. Zone Sponsored by Pizza Hut *

Ending Sounds

Say the name of the pictures in each row. Circle the picture of the ending sound that doesn't belong.











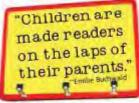
Ending Sounds

Say the name of the pictures in each row. Circle the picture of the ending sound that doesn't belong.








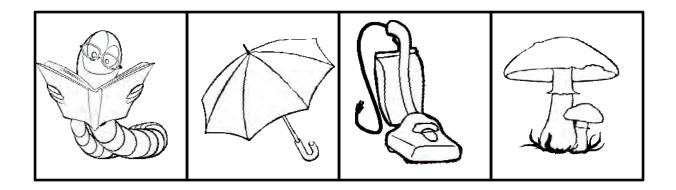



R.E.D. Zone

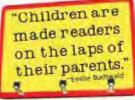
Ending Sounds

Say the name of the pictures in each row. Circle the picture of the ending sound that doesn't belong.












R.E.D. Zone

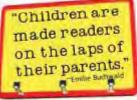
Ending Sounds

Say the name of the pictures in each row. Circle the picture of the ending sound that doesn't belong.












R.E.D. Zone Sponsored by Pizza Hut *

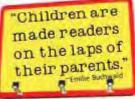
Ending Sounds

Say the name of the pictures in each row. Circle the picture of the ending sound that doesn't belong.












R.E.D. Zone Sponsored by Pizza Hut *

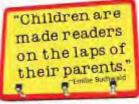
Ending Sounds

Say the name of the pictures in each row. Circle the picture of the ending sound that doesn't belong.










R.E.D. Zone Sponsored by Pizza Hut *

Ending Sounds

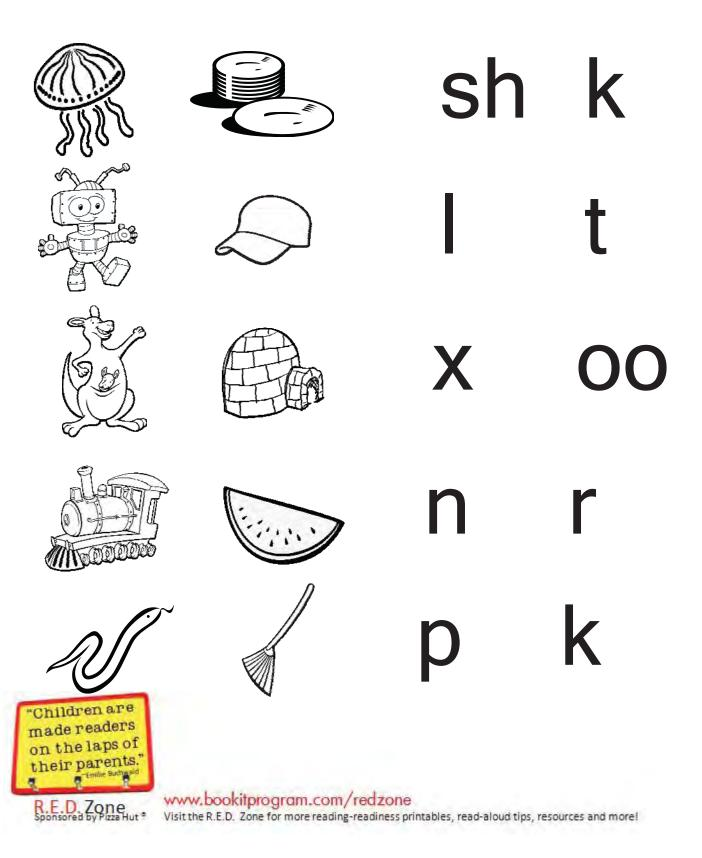
Say the name of the pictures in each row. Circle the letter that has the same ending sound as the pictures.



E.D. Zone

Ending Sounds

Say the name of the pictures in each row. Circle the letter that has the same ending sound as the pictures.



Ending Sounds

Say the name of the pictures in each row. Circle the letter that has the same ending sound as the pictures.



nsored by Pizza Hut *

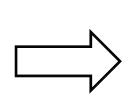
Ending Sounds

Say the name of the pictures in each row. Circle the letter that has the same ending sound as the pictures.











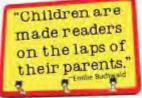




g s k sh I w

oo t

x n





MALE


R.E.D. Zone


Ending Sounds

Say the name of the pictures in each row. Circle the picture of the ending sound that doesn't belong.












R.E.D. Zone Sponsored by Pizza Hut * Visit the R.E.D. Zone for more reading-readiness printables, read-aloud tips, resources and more!


Ending Sounds

Say the name of the pictures in each row. Circle the picture of the ending sound that doesn't belong.












R.E.D. Zone Sponsored by Pizza Hut *


Ending Sounds

Say the name of the pictures in each row. Circle the picture of the ending sound that doesn't belong.










R.E.D. Zone Sponsored by Pizza Hut *

Ending Sounds


Say the name of the pictures in each row. Circle the letter that has the same ending sound as the pictures.



E.D. Zone

Ending Sounds

Say the name of the pictures in each row. Circle the letter that has the same ending sound as the pictures.



Ending Sounds

Say the name of the pictures in each row. Circle the letter that has the same ending sound as the pictures.



nsored by Pizza Hut *


Ending Sounds

Say the name of the pictures in each row. Circle the letter that has the same ending sound as the pictures.
















g s k sh I w

oo t

x n





MALE


R.E.D. Zone


Ending Sounds

Say the name of the pictures in each row. Circle the picture of the ending sound that doesn't belong.












R.E.D. Zone


Ending Sounds

Say the name of the pictures in each row. Circle the picture of the ending sound that doesn't belong.












R.E.D. Zone


Ending Sounds

Say the name of the pictures in each row. Circle the picture of the ending sound that doesn't belong.












R.E.D. Zone Sponsored by Pizza Hut *

Ending Sounds

Say the name of the pictures in each row. Circle the picture of the ending sound that doesn't belong.












Ending Sounds

Say the name of the pictures in each row. Circle the picture of the ending sound that doesn't belong.












R.E.D. Zone

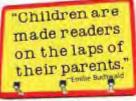
Ending Sounds

Say the name of the pictures in each row. Circle the picture of the ending sound that doesn't belong.












R.E.D. Zone


Ending Sounds

Say the name of the pictures in each row. Circle the picture of the ending sound that doesn't belong.









R.E.D. Zone Sponsored by Pizza Hut *